Content available at: iponlinejournal.com

Indian Journal of Forensic and Community Medicine

Journal homepage: www.ipinnovative.com

Original Research Article Measuring CFR and predicting deaths across India by COVID 19 pandemic

Raghvendra Kumar Vidua^{1,*}, Daideepya C Bhargava¹, Vivek Chouksey¹, Parthasarathi Pramanik²

ABSTRACT

¹Dept. of Forensic Medicine & Toxicology, All India Institute of Medical Sciences (AIIMS), Bhopal, Madhya Pradesh, India ²Institute of Forensic Science and Legal Medicine, Jamaica



ARTICLE INFO

Article history: Received 09-06-2020 Accepted 18-06-2020 Available online 31-07-2020

Keywords: CFR IFR States and UTs Preventive measures Treatment strategies COVID 19

1. Introduction

The human death is a unique and kind of final event. When it happens whether in natural or unnatural way, always raise a question why it has been happened and when it was happened. It is also a matter of epidemiological investigation sometimes when it happens in large numbers. Measuring the death because of any reason is another form of investigation and many of the times, it guides about the fatality associated with any particular reason and also about the preparedness of the health system of any nation to impact by reducing it in terms of number of deaths.

The Case fatality rate or ratio, in epidemiology is defined as the proportion of people who die from a particular disease among all individuals who have been diagnosed with the particular disease over a certain period of time. It is calculated by dividing the number of deaths by the total number of individuals diagnosed with the disease during that time; multiplied by 100.¹ This is used as a measure

the fatality amongst various states and UTs based upon their preparedness and deployment of measures in place to reduce the fatality. This article discusses risk of deaths in various states and UTs in view their individual case fatality rate, emphasising more focus on them.

© 2020 Published by Innovative Publication. This is an open access article under the CC BY-NC license (https://creativecommons.org/licenses/by-nc/4.0/)

With the ongoing global COVID 19 pandemic a lot of assessments are being made with respect to its impact

in form of associated fatality due to this infection. Further many studies worldwide have been conducted

proposing different case fatality rates by the same disease. The realistic assessment of the case fatality by

this virus could be helpful in assessing the risk of death by this virus as well as the variations between

of the disease severity and help in finding out disease course or outcome and both are inversely proportional to each other. When there is intervention in form of treatment then it is also helpful in measuring the effectiveness of the interventions including preventive strategies like lockdown, wearing masks & PPEs, social distancing and treatment.

2. Aims & Objectives

This study has been planned to collect the official data on sum of confirmed cases and sum of confirmed deaths to find out the case fatality rates in populations of different States and UTs of India depending upon the interplay between the COVID 19, the host, and the environment as well as available preparedness, preventive measures, treatment strategies and quality of patient care in different states and UTs to make the appropriate recommendations accordingly.

3. Materials and Methods

The reliable data from official website of Ministry of health and family welfare, Govt of India, related to sum



^{*} Corresponding author. E-mail address: raghvendra.fmt@aiimsbhopal.edu.in (R. K. Vidua).

of confirmed cases due to COVID 19 infection and sum of confirmed deaths since 30^{th} Jan 2020 when the first case was reported in India to 6^{th} June 2020, 08:00 IST (GMT+5:30) (the date of conducting this study) was collected and the statistical methods were applied to measure the case fatality rates because of COVID 19 infection. All the states and UTs with any number of confirmed cases and confirmed deaths of COVID 19 infection have been included in the study.

4. Observations and Results

It was found that the rapidly spreading COVID 19 infection has already set its foot in almost 33 states and UTs of India. As per the official website of Ministry of Health and Family Welfare, the total number of confirmed cases reported till 6th June 2020, 08:00 IST (GMT+5:30) are 2,36,657 including 1,15,942 active cases, 1,14,072 cured cases,6,642 deaths and 1 migrated case.² If this scenario is discussed in terms of total population then it is 179 cases and 5 deaths per million population and the total tests employed till date are 4,524,317 and 3,281 in terms of per million population vis a vis a total of 20,818,428 tests and 62,919 per million population respectively in USA.³

The cases are on rise day by day in all of them. Only 2 UTs viz Lakshadeep and Daman & Diu are yet to report their first case. However, in 26 states and UTs the number has already crossed the landmark of 100 confirmed cases and in 19 bigger states and UTs, even the number of confirmed cases is >1000 each. In 5 states and UTs, it has already crossed 10000 mark with the maximum of 80,229 cases reported in state of Maharashtra. When we look for sum of deaths then it was found that in almost 9 states and UTs it has already crossed 100 mark and more than 500 mark in at least 3 states and UTs with the maximum casualties reported in the state of Maharashtra followed by Gujarat and Delhi. Still in 11 states and UTs, no death has been reported (Figure 2). When we see the state and UTs wise distribution of case fatality rates then it was found that the majority of states and UTs (26) do have it as <1.70 and only 5 states viz Telangana, Maharashtra, Madhya Pradesh, West Bengal and Gujarat do have it more than 3.40. (Table 1, Figures 3 and 4) The sum of case fatality rate across the country is 2.81 (range as 0-6.23) per 100 cases (Figure 3).

5. Discussion

The case fatality rate (CFR) is a measure of the virulence of any infectious disease but many of the times, the incomplete reporting of cases and deaths in an outbreak, makes the accurate estimation very difficult.⁴ In a study, it was calculated as 2.3^5 and 4.03% for the data available for China⁶ nearby to the value of 2.81 in the present study. Apart from the asymptomatic and mild cases, the prioritized testing strategies for severe cases, change the denominator and may lead to its overestimation of CFR. A study on European population has estimated CFR between 0.82 in Norway to 10.94 in Italy.⁷ Although highly transmissible, the CFR of COVID-19 has been reported to be much lower than SARS (9.5%) and MERS $(34.4\%)^2$ in the present study. For COVID 19, it was reported to be 15% in the initial period but subsequently, with more data emerging, it has decreased to between 4.3% and 11.0%, and later to $3.4\%^8$ very near to the average value of 2.81 across the country. By using, WHO data on the cumulative number of deaths to March 1, 2020, mortality rates calculated as 5.6% for China and 15.2% outside of China.⁹ In Wuhan, the CFR has gone down from 17% in initial phase to nearly 1% now.¹⁰ It has changed over time in countries that have had over 100 confirmed cases and calculated between 0.25% to $10\%^{11}$ unlike the CFR range of present study between 0-6.23 where even the State and UTs with less than 50 reported cases across the country have been included.

It is most commonly discussed measure of the risk of dying, but it is extremely difficult to make accurate estimates of the exact risk of death. In the media, it is often talked about when the risk of death from COVID-19 is discussed.³ The total number of cases of COVID-19 is not known, as everyone with COVID-19 is not being tested in most of the states and UTs due to various reasons like limited number of testing kits available therefore rather it reflects the severity of the disease in a particular context, at a particular time, in a particular population. With the course of pandemic, the responses by the nations are changing from time to time and place to place. It means that it is now an underestimate of what it will be when the disease will have run its full course.¹² With the COVID-19 outbreak, it can take between 2-8 weeks from start of first symptom to death¹³ which may affect the measurement depending upon at the particular time when it is done. Therefore, it was initially reported to be 3-5% during the early stages of the outbreak, but had risen to around 10% by the end.^{14,15} Further, the IFR(Infection Fatality Rate) differs from the CFR in that it aims to estimate the fatality rate in all the detected as well as undetected cases¹⁶ which is more accurate measure of the infection related fatality.

5.1. Future course of outbreak in India

The number of cases and deaths tend to rise considering the current trend of the present outbreak. If this trend continues and affect at least 50% of the India's population (Forecasted as 1,380,004,385 on 1^{st} Jul.2020 based on Worldometer elaboration of the latest United Nations data)³ as of now, then considering average national CFR in the present study, there will be around 19,389,061 deaths in India itself unless there is some effective intervention in terms of breaking the chain of transmission, vaccine or treatment measures etc. Further, any kind of casualness may be disastrous and any figure would be unimaginable as any kind of assumption on full blown course of this disease on this 2^{nd} populous nation

Table 1: State/UT-wise distribution of case fatality rate

S.No.	Case fatality rate	Names of State	Sum of States
1	0-1.70	Andaman and Nicobar Islands, Arunachal Pradesh, Dadar	26
		Nagar Haveli& Daman and Diu, Goa, Lakshadweep,	
		Manipur, Mizoram, Nagaland, Puducherry, Sikkim, Tripura,	
		Assam, Chhattisgarh, Odisha, Bihar, Haryana, Jharkhand,	
		Tamil Nadu, Kerala, Uttarakhand, Ladakh, Jammu and	
		Kashmir, Karnataka, Himachal Pradesh, Chandigarh,	
		Andhra Pradesh	
2	1.70-3.40	Punjab, Rajasthan, Uttar Pradesh, Delhi, Meghalaya	5
3	3.40-5.10	Telangana, Maharashtra, Madhya Pradesh, West Bengal	4
4	5.10-6.80	Gujarat	1
	Total	All	36

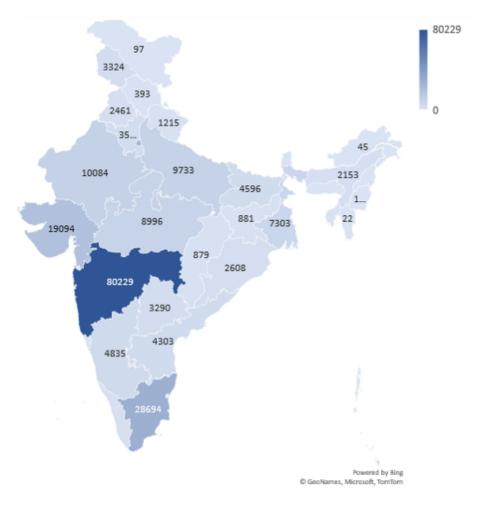


Fig. 1: State/UT wise confirmed cases

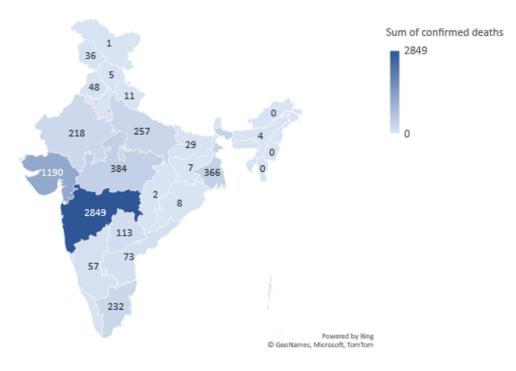


Fig. 2: State/UT wise confirmed deaths

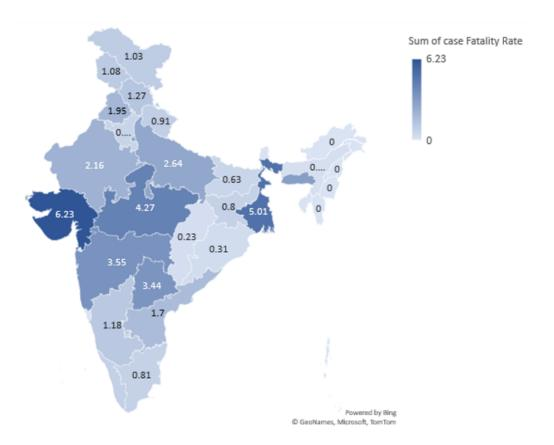


Fig. 3: State/UT wise case fatality rate

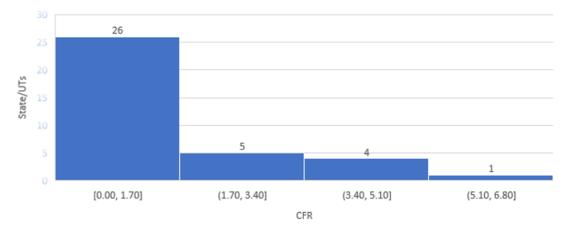


Fig. 4: Categorisation of states/UTs on the basis of CFR

of the world with large percentage of rural population, will be full of uncertainty considering large segment of unreported and asymptomatic cases.

6. Conclusion

The CFR can play a larger role in understanding public health threat and establishing the responses accordingly. Further, the accurate or realistic estimates may help in optimal allocation of limited resources with respect to surveillance, preventive measures and treatment strategies. Such realistic estimates may guide for timely and targeted interventions against the COVID 19. However, during an outbreak especially when nobody could measure the total number of cases accurately, differences in reporting, adequacy of healthcare, administrative measures in place and demographics of a nation, one has to be very careful in interpreting the CFR in terms of total number deaths. However, from the above study it may be concluded that it is particularly higher in Telangana, Maharashtra, Madhya Pradesh, West Bengal and Gujarat while in terms of total number of cases and deaths is highest in state of Maharashtra. Further, considering modest value of CFR(2.81) in India in the present study, there will be at least around 19,389,061 deaths across India if COVID 19 infects roughly about 50% of the Indian population unless there is some effective intervention in form of breaking the chain of transmission, vaccine development or discovery of some innovative treatment measures etc.

7. Limitations

- 1. The number of cases and deaths are changing daily.
- 2. There may be variation in the reporting of cases and deaths across the states so the data is only representing what a nation is reporting. Unreported cases and deaths are not the part of the study.
- 3. The different states and UTs do have different population base.

- 4. Time lag is different in reporting of the cases and deaths.
- 5. The outbreak is still continuing and the exact outcome of COVID 19 is unknown.
- 6. The demographics in different states and UTs is highly variable.

8. Source of Funding

None.

9. Conflict of Interest

Nothing to disclose.

References

- Harrington RA. Case fatality rate. (accessed on 29th May 2020). Available from: https://www.britannica.com/science/casefatality-rate.
- COVID-19 Statewise Status. (accessed on 6th Jun.2020). Available from: https://www.mohfw.gov.in/.
- 3. Worldometers. (accessed on 6th Jun.2020). Available from: https://www.worldometers.info/coronavirus/&https: //www.worldometers.info/world-population/india-population/.
- Nicholas G, Lessler J, Cummings DAT, Brookmeyer R. Estimating Absolute and Relative Case Fatality Ratios from Infectious Disease Surveillance Data. *Biometrics*. 2012;68(2):598–606.
- 5. Onder G, Rezza G, Brusaferro S. Case-Fatality Rate and Characteristics of Patients Dying in Relation to COVID-19 in Italy. *JAMA*. 2020;323(18):1775–6.
- Baud D, Qi X, Nielsen-Saines K, Musso D, Pomar L, Favre G. Real estimates of mortality following COVID-19 infection. *Lancet Infect Dis*. 2020;20(7):773.
- Öztoprak F, Javed A. Case Fatality Rate estimation of COVID-19 for European Countries: Turkey's Current Scenario Amidst a Global Pandemic; Comparison of Outbreaks with European Countries. *EJMO*. 2020;4(2):149–59.
- Rajgor DD, Lee MH, Archuleta S, Bagdasarian N, Quek SC. The many estimates of the COVID-19 case fatality rate. *Lancet Infect Dis.* 2020;20(7):776–7.
- Baud D, Qi X, Nielsen-Saines K, Musso D, Pomar L, Favre G. Real estimates of mortality following COVID-19 infection. *Lancet Infect Dis*. 2020;20(7):773.

- Oke J, Heneghan C. Global Covid-19 Case Fatality Rates. (accessed on 6th Jun.2020). Available from: https://www.cebm.net/covid-19/ global-covid-19-case-fatality-rates/.
- Kankar A. COVID-19: The current case fatality rate globally. (accessed on 6th Jun.2020). Available from: https://www.biospectrumasia.com/news/83/15738/covid-19-thecurrent-case-fatality-rate-globally-.html.
- Roser M. Coronavirus Disease (COVID-19). (accessed on 6th Jun.2020). Available from: https://ourworldindata.org/coronavirus.
- World Health Organization (2020). Report of the WHO-China Joint Mission on Coronavirus Disease 2019 (COVID-19). (accessed on 6th Jun.2020). Available from: https://www.who.int/docs/default-source/ coronaviruse/who-china-joint-mission-on-covid-19-final-report.pdf.
- Ghani AC, Donnelly CA, Cox DR, Griffin JT, Fraser C, Lam TH, et al. Methods for estimating the case fatality ratio for a novel, emerging infectious disease. *Am J Epidemiol*. 2005;162(5):479–86.
- 15. Wilder-Smith A. Confronting the new challenge in travel medicine: SARS. J Travel Med. 2003;10(5):257–8.
- Munster VJ. A novel coronavirus emerging in China-key questions for impact assessment. *Engl J Med.* 2020;382:692–4.

Author biography

Raghvendra Kumar Vidua Associate Professor

Daideepya C Bhargava Junior Resident

Vivek Chouksey Senior Resident

Parthasarathi Pramanik Consultant

Cite this article: Vidua RK, Bhargava DC, Chouksey V, Pramanik P. Measuring CFR and predicting deaths across India by COVID 19 pandemic. *Indian J Forensic Community Med* 2020;7(2):92-97.